SAA-4 Series FC ADAPTOR

TECHNICAL SPECIFICATIONS



SEIKOH GIKEN Co.,Ltd.

Fiber Optic Products Division 296-1, MATSUHIDAI, MATSUDO-SHI, CHIBA, 270-2214 JAPAN.

TEL: +81-47-388-6111 FAX: +81-47-388-4477

SAA-4 Series FC ADAPTOR TECHNICAL SPECIFICATIONS

NCD-93C1-01	March	1999
NCD-93C1-02	July	1999
NCD-93C1-03	February	2001
S04-H018-01E	July	2006
S04-H018-02E	April	2008
S04-H018-03E	January	2011

Copyright © 1999 - 2011 by **SEIKOH GIKEN Co.,Ltd.**All right reserved.

The information contained herein shall not be reproduced or disclosed to any third party without the express written consent of SEIKOH GIKEN Co., Ltd. The specifications and materials contained herein are subject to change without notice.

Please address any questions, comments, and suggestions to:

SEIKOH GIKEN USA, Inc.

4405 International Blvd., Suite B109 Norcross, GA 30093 U.S.A. TEL: +1-770-279-6602

FAX: +1-770-279-8839

SEIKOH GIKEN Europe GmbH

Siemensstrasse 9 D-63263 Neu-Isenburg, Germany

TEL: +49-6102-297-701 FAX: +49-6102-297-750

SEIKOH GIKEN Hangzhou Co.,Ltd.

526 Binkang Road Binjiang District, Hangzhou, Zhejiang, China 310052, P.R. China

TEL: +86-571-8777-4098 FAX: +86-571-8777-4099



TABLE OF CONTENTS

Section	on		Page
1	SCOF	PE	1
2	PART	NUMBER	1
3	GENE	ERAL SPECIFICATIONS	2
	3.1	Parts and Materials	2
	3.2	Physical Dimensions	2
	3.3	General Tolerance	2
	3.4	Insertion Loss	2
	3.5	Appearance	3
4	PACK	KING	4
5	IDEN ⁻	TIFICATION	4
6	HAND	DLING AND CARE	4
	6.1	Conditions of Storage	4
	6.2	Precautions of Use	4
	6.3	Disposal	4
		Table	
Table	1	Part Number	1
Table		Parts and Materials	2
Table		General Tolerance	2
Table		Insertion Loss and Measurement Conditions	3
		Figure	
Figure	e 1	Insertion Loss and Measurement System	3
Figure	e 2	SAA-4 Series Adaptor	5
Figure	e 3	Parts Dimensions	6
Figure	e 4	Cut-hole Dimensions for Reference	6





1 SCOPE

These specifications apply to the SAA-4 Series FC adaptor supplied by SEIKOH GIKEN Co., Ltd.

2 PART NUMBER

Part number of the adaptor is shown in Table 1.

SAA-4 2 2 2 0 0 G

Split Sleeve
1 Phospher Bronze
2 Zirconia

Marking

Cap

Red Rubber Cap

Table 1 Part Number

Please contact us for availability of other specifications.

SAA-4 SEIKOH GIKEN

No Marking



3 GENERAL SPECIFICATIONS

3.1 Parts and Materials

Parts and materials are shown in Table 2.

Table 2 Parts and Materials

No.	Part Name	Qty	Material	Notes
1	Adaptor Housing	1	Brass	Nickel Plating
2	Sleeve	1	Brass	Nickel Plating
3	Fitting Sleeve	1	Brass	Nickel Plating
4	Split Sleeve	1	Phosphor Bronze Zirconia Ceramics	-
⑤	Сар	2	Silicone	Rubber Cap, Red

Note: Item on Table 2 corresponds to the item reference number on Figure 2, 3.

3.2 Physical Dimensions

Figure 2 shows the SAA-4 series adaptor.

Figure 3 shows the part dimensions.

- · In accordance with IEC 61754-13 Type FC-PC connector family.
- · In accordance with JIS C 5970 F01 Type connectors.

3.3 General Tolerances

Permissible deviation in dimensions without tolerance indication is in accordance with ISO 2768-m (JIS B 0405-m), as shown in Table 3.

Table 3 General Tolerance (ISO 2768-m)

Basic size step [mm]		Permissible deviation [mm]	
Over	Under	Fermissible deviation [min]	
0.5	3	±0.1	
3	6	±0.1	
6	30	±0.2	
30	120	±0.3	

3.4 Insertion Loss

Insertion loss of the adaptor and measurement conditions are shown in Table 4. Figure 1 shows the measurement system.



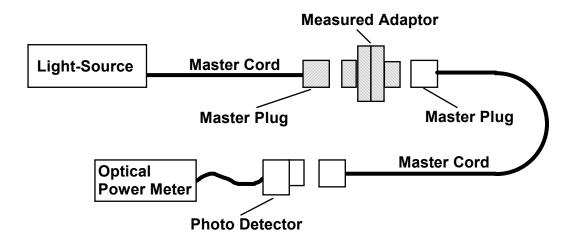


Figure 1 Insertion Loss Measurement System

Table 4 Insertion Loss and Measurement Conditions

	Parts Number	SAA-4 ***00G	
Insertion Loss		0.2 dB or less	
Conditions	Light Source	LD	
	Wave Length	1.31 µm	
	Applicable Fiber	Single mode	
	Master Cord Type	PC, R20 mm	

3.5 Appearance

There shall be no burrs or scratches that affect the product.



4 PACKING

The product is packed to prevent damage during shipment.

5 IDENTIFICATION

Identification label should indicate the part number and the lot number of the product(s) and should be permanently attached to the packing bag.

6 HANDLING AND CARE

6.1 Conditions of Storage

For storage of the product, keep in the packing bag and keep away from corrosive gas, high-temperature and humidity, extreme-low temperature and direct sunlight.

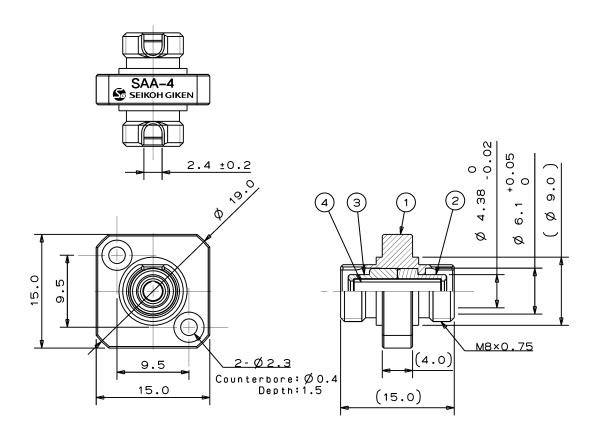
6.2 Precautions for Use

Contamination, oil, sweat and others debris on the inside of the slit sleeve may influence the performance of the product. If contamination is on the inside of the slit sleeve, clean the inside before connecting.

6.3 Disposal

When discarding this product, please follow the regulations of your own country.





Note: This drawing does not include the cap.

Unit: mm

Figure 2 SAA- 4 Series Adaptor



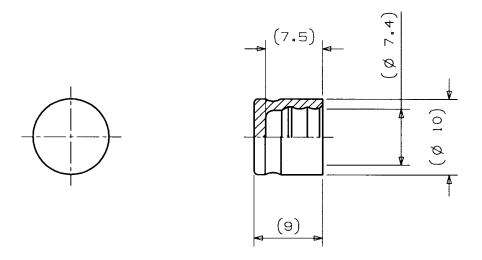


Figure 3 ⑤ Cap

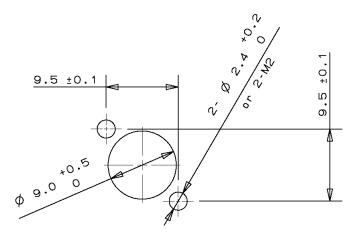


Figure 4 Cut-hole Dimensions for Reference

Unit: mm

Unit: mm

